UAE Phonics Book 1

English Language

Coursebook

Grade 01

Volume 2



Contents

| Introduction to UAE Phonics Programmeiv Course Guide |
|--|
| Unit Thirteen |
| Unit Fourteen Phonics Focus - F f Phonics Focus - L I Phonics Focus - ff and II Let's Read Review |
| Unit Fifteen Phonics Focus - V v Phonics Focus - W w Let's Read Let's Write Review |
| Unit Sixteen |

Ministry of Education Call Centre For Suggestions Inquiries & Complaints



80051115



04-2176855



www.moe.gov.ae



ccc.moe@moe.gov.ae

| Unit Seventeen | |
|---------------------------|----|
| Phonics Focus - Z z | |
| Phonics Focus - zz | |
| Phonics Focus - Qu qu | |
| Let's Read | |
| Review | |
| Unit Eighteen | 34 |
| Phonics Focus - ch | |
| Phonics Focus - sh | |
| Let's Read | |
| Let's Write | |
| Review | |
| Unit Nineteen | 41 |
| Phonics Focus - ph | |
| Phonics Focus - wh | |
| Phonics Focus - ng | |
| Let's Read | |
| Phonics Review | |
| Unit Twenty | 49 |
| Phonics Focus - th | |
| Phonics Focus - <u>th</u> | |
| Let's Read | |
| Let's Write | |
| Review | |
| Unit Twenty-One | 55 |
| Phonics Review | |
| Let's Read | |

Let's Write





Introduction to UAE Phonics Programme

This course will provide learners with the essential language skills required to read and write with confidence. Through the materials provided, learners' literacy skills will be developed through interactive activities and independent learning. Term 2 materials focus on phonics, basic word groups and builds on this foundation throughout the course, supplemented with other essential skills for literacy.

Icons

There are some icons in the book that you will need to know.

The listening icon • shows that you have to listen to an audio track. The number shows which track to listen to.

The Phonics Song icon 🎜 shows that you have to listen to the Phonics Song.

The speaking icon pshows that you have to do a speaking activity.

The PCM icon shows that you have to use one of the worksheets from the Teacher Handbook for the activity. The number shows which PCM to use.

Course Guide

Phonics Focus

Structured sets of phonemes and graphemes are an integral feature of the course and will be applied through a variety of methods of learning, including blending, segmenting, word families and rhyming. It is essential that phonics is practised and reinforced throughout the entirety of the course.

High Frequency Words

An awareness of the most commonly used High Frequency Words will be incorporated throughout the course. Recognition of these words will enable learners to become faster and more fluent readers.

Handwriting Practice

Learners are supported through the basics of letter formation and penmanship. The course aims to develop fine motor skills and provide learners with the ability to write independently and with confidence.

Sentence Structure

Syntax is reinforced through repetition and progressively challenging activities that provide learners with the tools needed to create their own sentences while continuing their language learning.

Reading Comprehension

Relatable reading tasks and comprehension activities have been designed to challenge learners and enhance listening, speaking and writing skills. Through reading comprehension learners will build on their vocabulary, practise pronunciation and develop grammar knowledge.

Phonics Review

Activity 1 61

Listen and write the sounds.

2.


3.

4.

5.

Activity 2

Circle the pictures that begin with the same letter. Then, write the letters.



Activity 3

Find and circle the letters in each sentence.

- 1. **e** Let's eat some eggs!
- 2. **t** The tiger walks past ten trees.
- 3. **a** Can the angry ant find an apple?
- 4. The red robot can run upstairs.

Activity 4 62

Listen and draw the pictures.

1.

2.





Phonics Review

Activity 5

Look at the picture and write some things that you can see.



| 1 | | | | | | | | | |
|----|---|---|--|--|--|--|---|---|---|
| ١. | | | | | | | | | |
| | _ | - | | | | | _ | _ | - |
| | | | | | | | | | |
| | | | | | | | | | |

| 2 | | | | |
|----|------|------|--|------|
| ۷. | | | | |
| | | | | |
| | | | | |

| _ | | | | | | | | | | | | | | |
|----|---|---------------|---|---------------|---------------|---------------|---------------|---------------|---|---------------|---------------|---|---------------|---|
| 3 | | | | | | | | | | | | | | |
| Ο. | | | | | | | | | | | | | | |
| | _ | $\overline{}$ | _ | $\overline{}$ | $\overline{}$ | $\overline{}$ | $\overline{}$ | $\overline{}$ | - | $\overline{}$ | $\overline{}$ | _ | $\overline{}$ | - |

| 1 | | | | | | | | | | | | |
|----|---|---|---|---|---|---|---|---|---|---|---|---|
| 4. | | | | | | | | | | | | |
| | _ | _ | _ | _ | _ | _ | _ | _ | _ | _ | _ | - |
| | | | | | | | | | | | | |

| 5 | |
|----|--|
| Ο. | |

Activity 6 1814

Choose a card. Tell your partner the beginning letter for the picture on your card.

It begins with d.

Is it a doll?

Yes, it is!



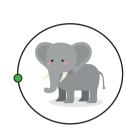


Let's Read

Activity 1

Match the words to the pictures.

- 1. camel
- 2. elephant
- 3. umbrella •
- 4. girl
- 5. jacket







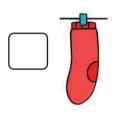




Activity 2

Read the sentences. Write the numbers beside the pictures.

- 1. It is a pink bike.
- 2. The bird is black.
- 3. It is a red sock.
- 4. He has three cats.
- 5. The hen has three eggs.









Activity 3

Read the sentence and draw a picture.

The bird sits in the tree.













Activity 2

Write the words to finish the sentences.



†--is--a--



t--is--a





4.



-- | t -- is -- a

Activity 3

Look at the pictures and write simple sentences.



2.







Review


Activity 1

Say the sounds to get to the end.



Activity 2

Look at the letters in Activity 1. With a partner, say two words that begin with each letter.







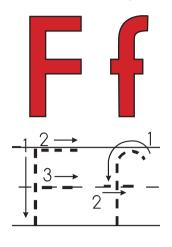
tree and tiger!

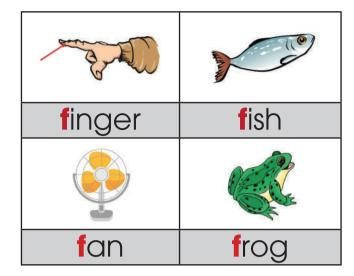




Phonics Focus - F f

- Listen to your teacher. Say the sound. Sing the Phonics Song.
- Look at the letter. Say f. Trace F f.





Activity 1 63 7



Listen and repeat.


Activity 2



Listen and circle the correct pictures.









Activity 3 650 F





Practise the f tongue twister.

Five funny fish and four fat frogs are friends.







Phonics Focus - F f

Activity 4

Say the sound. Trace and write the letters.




Activity 5

Read and circle **Yes, it is** or **No, it isn't.**

| 1. | • | ls it a fan? | Yes, it is. | No, it isn't. |
|----|-------------|-----------------|-------------|---------------|
| 2. | Carlo Carlo | ls it a frog? | Yes, it is. | No, it isn't. |
| 3. | ₹ | Is it a finger? | Yes, it is. | No, it isn't. |
| 4. | | Is it a fish? | Yes, it is. | No, it isn't. |

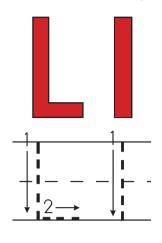
Activity 6 🚚


Work with a partner. Think of other words that begin with ${\bf f}$. Use the pictures to help you.



Phonics Focus - LI

- Listen to your teacher. Say the sound. Sing the Phonics Song.
- Look at the letter. Say I. Trace L I.





Activity 1 66 2



Listen and repeat.

Activity 2 67

Listen and underline the correct words.

| 1. lion | 2. lion | 3. lemon | 4. lion |
|---------|---------|----------|---------|
| lemon | lemon | leaf | leaf |
| leg | leaf | leg | leg |

Activity 3

Look at the picture and find things that begin with I.



What can you see?

I can see a leaf.










Phonics Focus - L I

| | Activity 4 ay the sound. Trace and write the letters. | | | | | | | | |
|---|---|----------------|------------|-----------------|---------|--|--|--|--|
| | | L | + | | | | | | |
| | | | | | | | | | |
| | | | + | | | | | | |
| Activity | | | | | | | | | |
| 1 | | ords. Then, mo | | ords to the pic | ridres. | | | | |
| 2. —— | | . – – – – – | | | | | | | |
| 3. ———————————————————————————————————— | | | | | | | | | |
| | | | | | | | | | |

Phonics Focus - ff and II

- Listen to your teacher. Say the sounds. Sing the Phonics Song.
- Look at the letter. Say ff and II.





Activity 1 🚳 🥂




Listen and repeat.

Activity 2 1815





Use the cards to move around the board. Make the sounds. Say the words.







Listen and circle the correct beginning letters.

1. **s p k**

2. **a r g**

(3. **t** i f

(4. **u n c**

(5. **j o d**

(6. **b m e**

Activity 2

Read the sentences. Then, underline the words that begin with the same letter.

1. The happy hen has a hat.

2. I see seven small spoons.

3. Pick up the pretty pink pens.

4. The blue bird lives in a brown box.

Activity 3

Use words from the box to finish the sentences.

bike lemons fan rain

1. The lazy lion and the little ladybird like

2. A fat frog and five fast fish find a

3. A blue bird and a black bat sit on a


4. The red robot runs in the

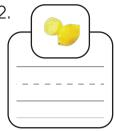




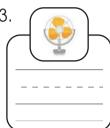
Activity 1

Look at the pictures and write **f** or **l**.





3.





Activity 2

Read the words and circle the correct pictures.

| 1. | finger | | 1 | |
|----|--------|---|---|--------|
| 2. | coffee | | | |
| 3. | leaf | | | 1 |
| 4. | shell | 6 | | |
| 5. | lion | | | 6 |
| 6. | fish | | | Care S |

Activity 3

Draw a picture for each sound.









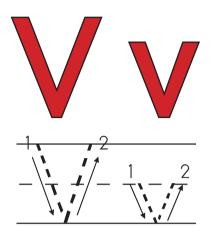






Phonics Focus - V v

- Listen to your teacher. Say the sound. Sing the Phonics Song.
- Look at the letter. Say v. Trace V v.



| violin | v an |
|--------------|-------------|
| | |
| v ase | v et |





Listen and repeat.

Activity 2 📶

Listen and write the numbers (1 - 4).









Activity 3

Practise the **v** tongue twister.

A very sick vulture visits the vet!

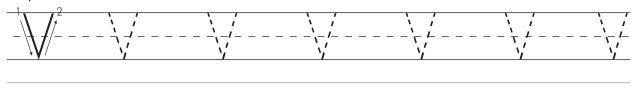


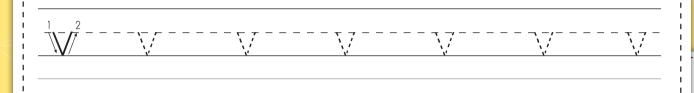




Activity 4

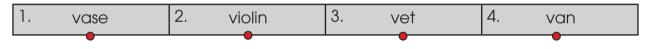
Say the sound. Trace and write the letters.





Activity 5

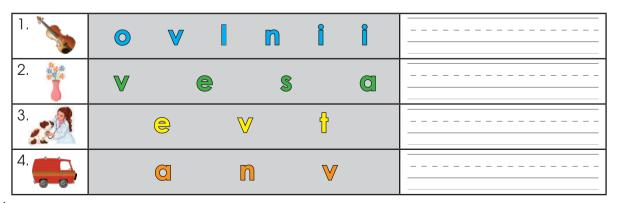
Match the words to the correct word shapes.



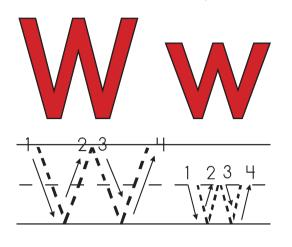


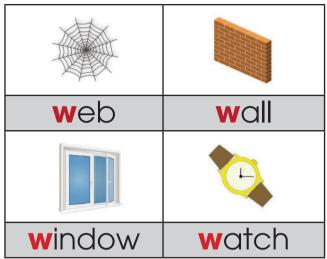
Activity 6

Unscramble the letters and write the words.



- Listen to your teacher. Say the sound. Sing the Phonics Song.
- Look at the letter. Say w. Trace W w.







Listen and repeat.

Activity 2

Draw lines to connect the sounds.

| 1. | (m) (w) | | | 9 | | (d) |
|----|------------|------------|------------|--------------|------------|--------|
| 2. | (w) (g) | | o) | h (l |) | † |
| 3. | h | (e) (a) | | t) | r | t h |
| 4. | w v | i | (e) (n) | (d) | (u) (o) | n |

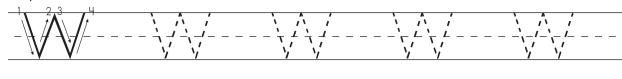




Phonics Focus - W w

Activity 3

Say the sound. Trace and write the letters.





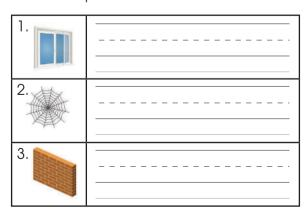
Activity 4 (73)

Listen and underline the correct words.

| 1. window | 2. wall | 3. web | 4. watch |
|-----------|---------|--------|----------|
| wall | window | watch | web |
| web | watch | window | wall |

Activity 5

Write the **w** phonics words.



Activity 6

Which **w** phonics word is missing? Draw the picture and write the word.

Activity 1 (74)

Listen to the words. Do they rhyme? Circle **Yes** or **No**.

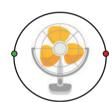
| 1. | | | 2. | | 3. | É | 4. | |
|----|-----|------|-----|----|-----|----|-----|----|
| | Yes | No | Yes | No | Yes | No | Yes | No |
| 5. | | Em E | 6. | | 7. | | 8. | 5 |
| | Yes | No | Yes | No | Yes | No | Yes | No |

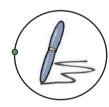
Activity 2

Match the pictures that rhyme.

1.







2.








3.







Activity 3 1816

Work with a partner. Choose a card and say a word that rhymes.

What rhymes with fan?











et's Write

Activity 1

Circle the words that rhyme.

| 1. | sit | pit | jot | kit |
|----|-----|-----|------|-----|
| 2. | dog | rig | frog | log |
| 3. | pen | can | pan | ran |
| 4. | jug | cup | rug | mug |
| 5. | red | bed | fed | kid |

Activity 2

Write words that rhyme. Use the pictures in the box to help you.













1. sun

2. hen

3. jet

4. bat

5. pink

6. can

Activity 3

Use the pictures to write a short sentence that rhymes.



.

with a



has c



The



5



18

Review

Activity 1

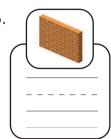
Look at the pictures and write ${\bf v}$ or ${\bf w}$.



2.



3.



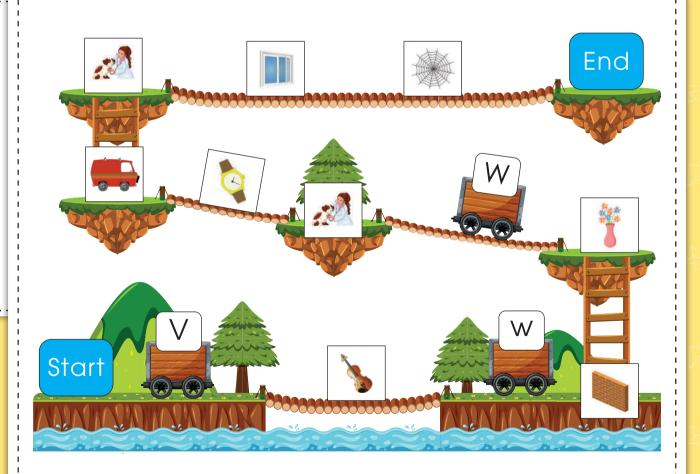
4.



Activity 2



Say the sounds and words to get to the end.

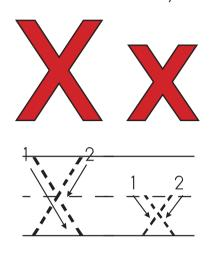


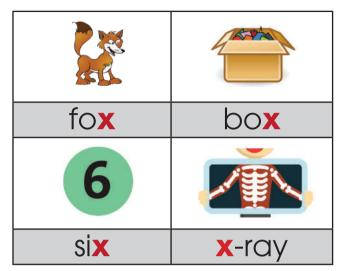




Phonics Focus - X x

- Listen to your teacher. Say the sound. Sing the Phonics Song.
- Look at the letter. Say **x**. Trace **X x**.





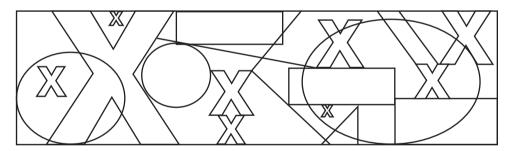
Activity 1 75 75



Listen and repeat.

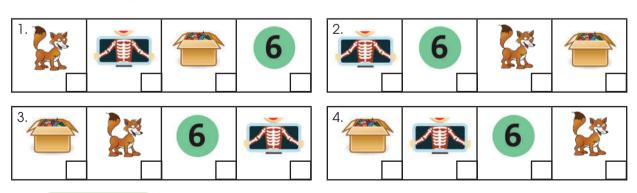
Activity 2

Colour x. How many can you find? ____



Activity 3 476

Listen and tick (\checkmark) the correct pictures.



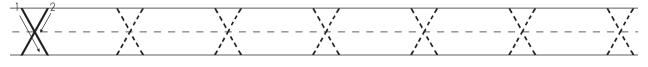


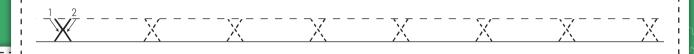


Phonics Focus - X x

Activity 4

Say the sound. Trace and write the letters.





Activity 5

Unscramble and write the words. Then, match the words to the pictures.

| 1. i s x | 2. y a x r | 3. b x o | 4. O X f |
|----------|------------|----------|----------|
| | | | |
| | | | |









Activity 6 🛺 🚚





Let's chant!

x, x ... six! x, x ... fox! x, x ... x-ray! x, x ... box!

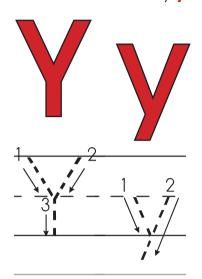


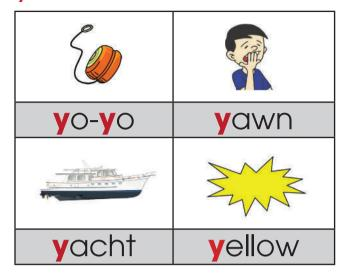
Activity 7 🚚



Practise the chant in different ways.

| slow | fast | |
|-------|------|--|
| quiet | loud | |





Activity 1 78 7



Listen and repeat.

Activity 2 🖚

Listen and underline the correct words.

| 1. yo-yo | 2. yellow | 3. yacht | 4. yacht |
|----------|-----------|----------|----------|
| yellow | yawn | уо-уо | уо-уо |
| yawn | yacht | yawn | yellow |

Activity 3

Find the words.

| | | | | | а | | |
|---|---|---|---|---|---|---|---|
| У | а | С | h | † | У | r | а |
| r | i | S | r | V | 0 | 0 | W |
| r | У | 0 | У | 0 | f | j | n |
| У | е | 1 | 1 | 0 | W | m | S |

| уо-уо | |
|--------|--|
| yellow | |
| yawn | |
| yacht | |

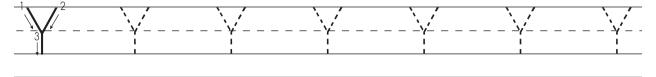




Phonics Focus - Y y

Activity 4

Say the sound. Trace and write the letters.



Activity 5

Circle the **y** phonics words.



Activity 6

Write the **y** phonics words.

| 1 | 2.——— | 3.—— | 4 |
|---|-------|------|---|
| | | | |
| | | | |



Activity 2

Circle the correct answers.

1. I can see snakes. Yes, I can. No, I can't.

2. I can see frogs. Yes, I can. No, I can't.

3. I can see tigers. Yes, I can. No, I can't.

4. I can see a lion. Yes, I can. No, I can't.

5. I can see a fish. Yes, I can. No, I can't.

Activity 3

Tick (\checkmark) the animals that you can see.

fox bat bird cat camel

Activity 4

Where do you think the boat will go? Tell your partner.





I think the boat will go to my house!





Activity 1

Read the sentence and draw a picture.

I can see a yo-yo.

Activity 2

Look at the pictures and finish the sentences.

1.



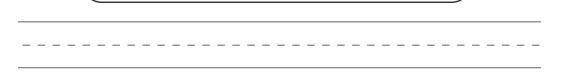
2.



Toonseed

Activity 3

Draw a picture and write a sentence.





Review

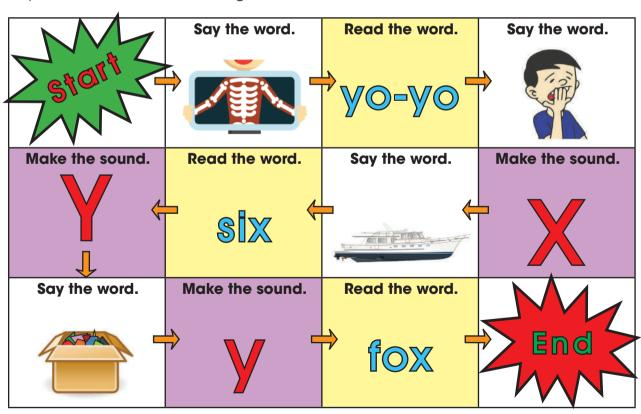
Activity 1

Circle the correct words.

| 1. | fox | ball | box |
|----|-------|--------|------|
| 2. | yawn | yellow | van |
| 3. | frog | fox | six |
| 4. | watch | yacht | yawn |

Activity 2 🚚

Say the sounds and words to get to the end.

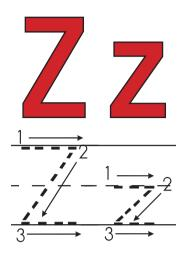







Phonics Focus - Z z

- Listen to your teacher. Say the sound. Sing the Phonics Song.
- Look at the letter. Say **z**. Trace **Z z**.





Activity 1 🐽 🎜



Listen and repeat.

Activity 2

Match the words to the correct word shapes.

| 1. zigzag | 2. zero | 3. zebra | 4. zoo |
|-----------|---------|----------|--------|
| | | | |
| | | | |

Activity 3

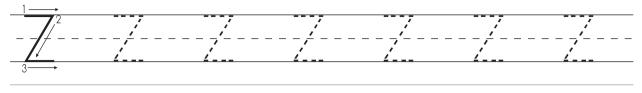
Read and circle **Yes, it is** or **No, it isn't**.

| 1. | | ls it a zebra? | Yes, it is. | No, it isn't. |
|----|-----|-----------------|-------------|---------------|
| 2. | 0 | ls it a zero? | Yes, it is. | No, it isn't. |
| 3. | | ls it a zoo? | Yes, it is. | No, it isn't. |
| 4. | Z00 | ls it a zigzag? | Yes, it is. | No, it isn't. |





Say the sound. Trace and write the letters.



 $\underbrace{\overset{1}{\underset{3}{\longrightarrow}}^{2}}_{3}\overset{2}{\longrightarrow} \underbrace{\overset{1}{\underset{3}{\longrightarrow}}}_{2}$

Activity 5

Listen and write the numbers (1 - 4).

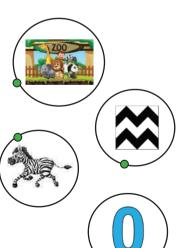
zoo zebra zero

zigzag

Activity 6

Unscramble the letters and write the words. Then, match the words to the pictures.

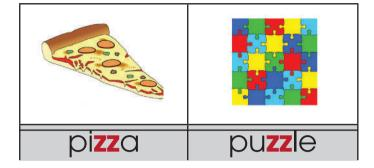
| 1. azggzi | |
|---------------|--|
| 2. o z o | |
| 3. r e o z | |
| 4. braze | |



Phonics Focus - z z

- Listen to your teacher. Say the sound. Sing the Phonics Song.
- Look at the letter. Say zz.

ZZ




Activity 1 🙉 🥰



Listen and repeat.

Activity 2

Look at the pictures and write the correct words.




Activity 3 🙉 🚚





Let's sing!

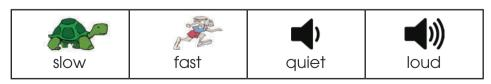
Fuzzy, buzzy little bee, Zigs to flowers and zags to trees, Buzzing here and buzzing there, Busy buzzing everywhere!



Fuzzy, buzzy little bee, Zigs to flowers and zags to trees.

Activity 4

Practise singing the song in different ways.

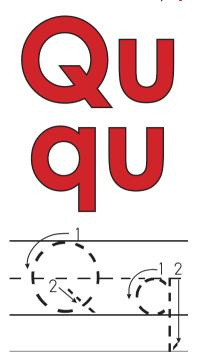






Phonics Focus - Qu qu

- Listen to your teacher. Say the sound. Sing the Phonics Song.
- Look at the letter. Say qu. Trace Q q.






Activity 1 44 2



Listen and repeat.

Activity 2 (s)

Listen and circle the correct pictures.



Activity 3 1 17

Work with a partner. Choose cards and ask and answer questions using Yes, it is and No, it isn't.



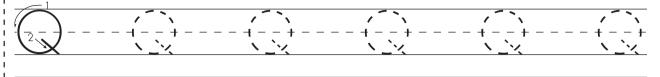





Phonics Focus - Qu qu

Activity 4

Say the sound. Trace and write the letters.





Activity 5

Unscramble the letters and write the words.

| | t i qu l | |
|----|-----------|--|
| 2. | osn qutie | |
| 3. | e e n qu | |
| 4. | qu t e i | |

Let's Read

Activity 1

Match the sentences to the pictures.

- 1. It is a fox.
- 2. It is the sun.
- 3. It is a van.







Activity 2

Circle the correct words.

| 1. | This is a | frog | fish |
|----|--------------|-------|-------|
| 2. | I have a | уо-уо | zebra |
| 3. | The is fast. | jet | man |

Activity 3

Read the sentences and circle the correct pictures.

1. There is coffee in the cup.







2. I can see a gorilla.







3. Look at the lion.











Review


Activity 1

Look at the pictures and write \mathbf{z} , $\mathbf{z}\mathbf{z}$ or $\mathbf{q}\mathbf{u}$.

1



2.



3.



Δ




Activity 2

Use the key to write the phonics words.


| | 9 | 1 | * | | • | * | 榖 | T | (| \(\psi\) | \$ | [|
|---------|---|---|----------|---|---|---|---|---|----------|-----------------|-----------|----------|
| а | b | C | d | е | f | g | h | i | j | k | Т | m |

| | • | | Ø | <i></i> | 2 | G. | W | ÿ | 0 | | y | |
|---|---|---|---|---------|---|----|---|---|---|---|----------|---|
| n | 0 | р | q | r | S | t | u | V | w | х | У | Z |

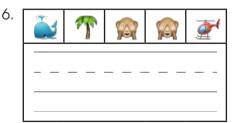
















- Listen to your teacher. Say ch.
- Sing the Phonics Song.





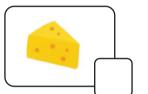
Activity 1 666 J




Listen and repeat.

Activity 2 🖚

Listen and write the numbers (1 - 4).







cherry

cheese



chair

child

Activity 3 🐽 🚚




Practise the **ch** chant.


Chicken and chips, ch, ch, ch, Chairs on the beach, ch, ch, ch, Chili cheese chocolate ewwww!



Activity 4 (89)

Listen and draw the pictures.







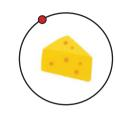


Phonics Focus - ch

Activity 5

Unscramble the letters. Match the words to the pictures.

| 1. e s ch e e | |
|---------------|--|
| 2. ichld | |
| 3. rychre | |
| 4. rchai | |









Activity 6

Write the phonics words to make sentences.

| 1. | l like |
|----|-------------|
| 2. | Sit on the |
| 3. | It is a red |
| 4. | This is a |

Activity 7 🚚

Read the sentences from Activity 6 to a partner.



I like cheese.



Phonics Focus - sh

- Listen to your teacher. Say sh.
- Sing the Phonics Song.



Activity 1 🐽 🎜



Listen and repeat.

Activity 2 (91)



Listen and tick the words you hear.

shark



shop

sheep

shoes

sheep

Activity 3 422



1. I can see a _____

2. My _____ are red.

Activity 4

shark

shop





Activity 5 🙉 🚚





Practise the **sh** tongue twister.

The shark and the sheep go to the shop to buy shoes.



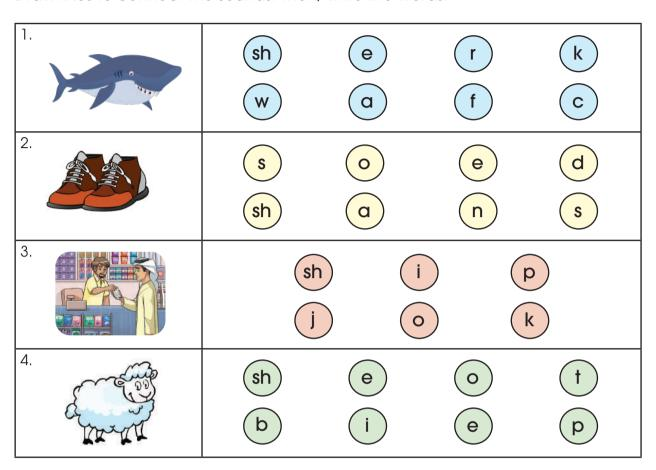




Phonics Focus - sh

Activity 6

Draw lines to connect the sounds. Then, write the words.



Activity 7

Circle the **sh** pictures.



Let's Read

Activity 1 🚚

Look at the picture. What can you see? Use the words in the box to help you.

shoes girl boy bag man hand car



Activity 2

Look at the picture again. Where do you think they are going?

Activity 3

Look at the sentences. Underline the capital letters. Then, circle the full stops.

- 1. There is a red car.
- 2. The boy has a blue bag.
- 3. They all have shoes.
- 4. The man has a whistle.
- 5. The windows are rectangles.

Use a capital letter at the **start** of a sentence.

This is a ball.

Use a full stop at the **end** of a sentence.

This is a balle





Let's Write

Activity 1

Read the sentence and draw the rest of the picture.

She has a red cherry.



Activity 2

Look at the pictures and finish the sentences.

1.



He has a ______.

2.



She has a _____.


Activity 3

Look at the picture and write a sentence.









Activity 2 🚚

Look at the pictures on your BINGO board. Ask and answer questions using **Yes, it** is and **No, it isn't**.

Is it a shark?





Yes, it is!





photo

dolphin

- Listen to your teacher. Say ph.
- Sing the Phonics Song.



Activity 1 44 1



Listen and repeat.

Activity 2 (%)



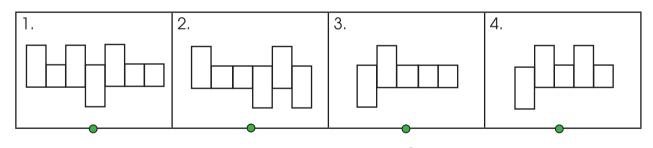
Listen and write the words.

phone

trophy

Activity 3

Match the words to the correct word shapes.















Phonics Focus - ph


Activity 4

Read the sentences and circle the correct answers.

| 1. | | ls it a trophy? | Yes, it is. | No, it isn't. |
|----|--|------------------|-------------|---------------|
| 2. | and the same of th | ls it a dolphin? | Yes, it is. | No, it isn't. |
| 3. | s T | ls it a photo? | Yes, it is. | No, it isn't. |
| 4. | | ls it a phone? | Yes, it is. | No, it isn't. |

Activity 5

Look at the pictures. Write the missing words.



- 1. He takes a _____.
- 2. Zainab has a new .
- 3. Abdullah wins a ______.
- 4. The _____ has a red and white ball.

Activity 6 1819

Choose a card and tell your partner what's on your card.

What do you have?





I have a pink phone.

Phonics Focus - wh

- Listen to your teacher. Say wh.
- Sing the Phonics Song.

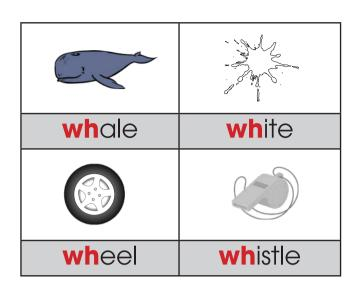



Activity 1 🧀 🎜

Listen and repeat.

Activity 2 💮

Listen and circle the pictures.





Activity 3


Unscramble the letters.

| 1. i I h s t w e | 2. elhwe | 3. twehi | 4. ehlwa |
|------------------|----------|----------|----------|
| | | | |

Activity 4 🙉 🚚

Practise the **wh** tongue twister.

Why does the white whale have a whistle and a wheel?







Phonics Focus - wh

Activity 5

Find and circle the **wh** words. Write any other **wh** words that you find.

| h | С | W | h | а | t | d |
|---|---|---|---|---|-----|-----|
| | | h | | | | 0 |
| W | h | i | t | е | W | t |
| W | h | i | S | t | 1 | е |
| | | m | | | У | - 1 |
| t | W | h | е | е | - 1 | 0 |

Activity 6

Answer the questions with Yes, it is or No, it isn't.

| 1. | | Is it a whistle? | |
|----|---|----------------------|--|
| 2. | CONTRACTOR OF THE PROPERTY OF | ls it a wheel? | |
| 3. | | Is it a white whale? | |

Activity 7

Read the sentences. Write the phonic words.

1. The



lives in the sea.

2. My teacher has a .







is black and round.

Phonics Focus - ng

ring

long

- Listen to your teacher. Say ng.
- Sing the Phonics Song.



Activity 1 🙌 🥰



Listen and repeat.

Activity 2 ••••

Listen to the sentences. Write the missing words.

hang long ring swing

- 1. That is very big.
- 2. May I play on the ?
- 3. That is a _____ dog.
- 4. The clothes in the sun.

Activity 3 👊 🚚





Practise the **ng** chant.

A girl on a swing, ng, ng, ng, A king with a ring, ng, ng, ng, A thing with a wing, ng, ng, ng, Let's all sing, ng, ng, ng!

Activity 4



Practise the chant in different ways.

swing

hang

| slow | fast |
|-------|------|
| quiet | (I) |





Phonics Focus - ng

Activity 5

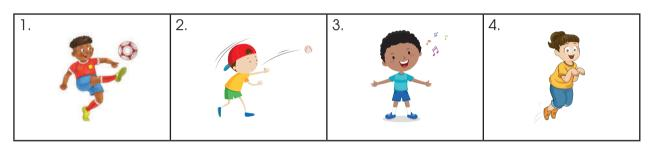
Unscramble the letters. Use the letters in the circles to make a new word.

| 1. | g | n | S | W | i | |
|----|---|---|---|---|---|--|
| 2. | g | r | r | ١ | i | |

| 0. | 9 | a | n | n | | |
|----|---|---|---|---|---|--|
| 4. | n | g | I | 0 | = | |

Activity 6

Circle the picture that matches the new word from Activity 2.



Activity 7

Read the sentences and circle the **ng** phonics words.

- 1. The bat can hang from a tree.
- 2. There is a child on the swing.
- 3. That is a very long zigzag.
- 4. There is a ring on her finger.

Activity 8 🚚

Read the sentences from Activity 7 with a partner.



The bat can hang from a tree.



Let's Read

Activity 1 🚚

Look at the picture. What can you see? Use the words in the box to help you.

apple girl tree kid hat window



Activity 2

Circle the correct answers.

| | l can see | |
|--|-----------|--|
| | | |
| | | |
| | | |

girl

boy

2. I can see _____ hens.

white

black

3. I can see a green _____.

tree

window

Activity 3

Rewrite the sentences with capital letters and full stops.

- 1. there is a red apple ->
- 2. the sky is blue
- 3. the girl has red shoes \rightarrow
- 4. there are two hens







Phonics Focus - th

- Listen to your teacher. Say th.
- Sing the Phonics Song.



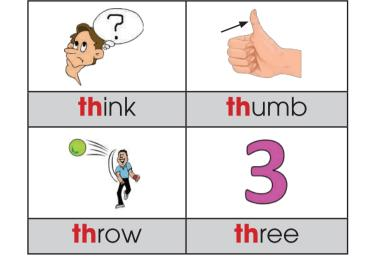
Activity 1 102 17



Listen and repeat.

Activity 2 👊

Listen and circle **Yes** or **No**.



| 1. | | 2. | | 3. | | 4. | 3 |
|-----|----|-----|----|-----|----|-----|----|
| Yes | No | Yes | No | Yes | No | Yes | No |

Activity 3

Write the missing words.

| 1. | • | Can you the ball? |
|----|---|------------------------------|
| 2. | 3 | There are birds in the tree. |
| 3. | ? | I it is raining outside. |
| 4. | | My hurts. |


Activity 4 👊 🚚





Practise the th tongue twister.

I think I can throw three trees with my thumb.







Phonics Focus - th

- Listen to your teacher. Say th.
- Sing the Phonics Song.

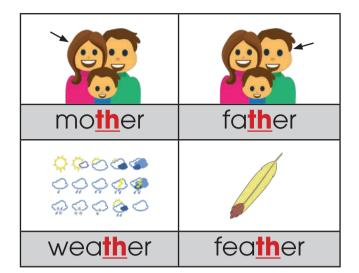


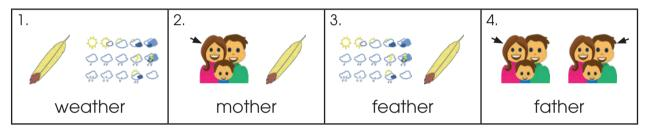


Listen and repeat.

Activity 2

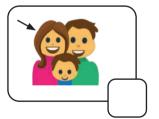
Circle the correct pictures.

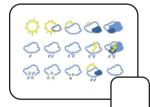






Activity 3 106

Listen and put the words in order (1-4).









Activity 4

Unscramble the letters.

| 1. e a r h f e t | 2. atfhre | 3. om e h r t | 4.aetewrh |
|------------------|-----------|---------------|-----------|
| | | | |





Phonics Focus - th

Activity 1

Find the **th** words in the word search. Then, write them in the correct place.

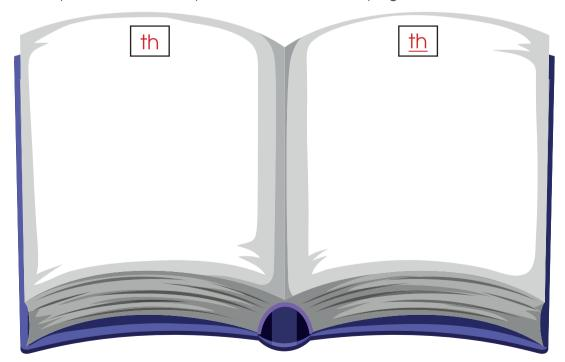
| а | W | е | а | † | h | е | r | † | r |
|---|---|---|---|---|---|---|---|---|---|
| S | † | h | i | р | S | m | 0 | h | † |
| t | h | i | n | k | d | 0 | k | r | h |
| h | i | † | р | f | а | † | h | е | r |
| u | р | h | i | k | 0 | h | I | r | 0 |
| m | f | е | а | † | h | е | r | n | W |
| b | f | а | r | † | h | r | е | е | r |

th words

th words

| Activity | 2 | 1 %20 |
|----------|---|--------------|
| ACIIVIIY | _ | UMD4U |

Work with a partner. Paste the pictures on the correct pages.







Let's Read

Activity 1

Read the sentences. Write the correct numbers on the picture.

- 1. It is an elephant.
- 2. There is a zebra.
- 3. I can see a lion.
- 4. The girl is at the zoo.
- 5. It is a tiger.

Activity 2

Circle the capital letters and full stops in the sentences.



Activity 3


Fill in the blanks.

girls zebra orange three

- 1. The _____ is white and black.
- 2. There are ______ boys.
- 3. There are four _____.
- 4. I can see an _____ lion.







Hello! My name is ______.

2.



l like _____.

3.



I have a _____.

Activity 2

Finish the sentences about you and draw a picture.

- 1. My name is ______.
- 2. I like _____.
- 3. I have a _____.







3. _____

5. _____

7. _____

4. _____

6. _____

8. _____

Activity 2

Work with a partner. Read the sentences and match them to the pictures.

- 1. This is my father and mother. •
- 2. The hen has white feathers.
- 3. They can throw the ball.
- 4. There are three trees.









Activity 3 1821

Work with a partner. Choose a picture and say the word.

What is it?





It is a feather!

Activity 4 1 21



Put the cards from Activity 3 in two groups - one for th words and one for th words.




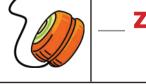


Phonics Review

Activity 1

Write the missing letters.









Work with a partner. Look at the pictures and say the words.





Phonics Review

Activity 3

Write the words.

| 1. | 2. | 3. | 4. |
|----|----|----|----|
| 5. | 6. | 7. | 8. |
| | | | |


Activity 4 **3** 22

Paste the pictures in the correct places.

| ch | sh | wh | ph | ng |
|----|----|----|----|----|
| | | | | |
| | | | | |
| | | | | |
| | | | | |

Activity 5

Point to the pictures. Ask and answer questions about them.



What is that?

It is a fish.



What sound does it begin with?



Phonics Review

Activity 6

Listen to the words and circle the correct sound.

1. th <u>th</u>

2. th <u>th</u>

3. th <u>th</u>

4. th <u>th</u>

5. th <u>th</u>

6. th <u>th</u>

Activity 7 🎉 23 🚚

Work with a partner. Choose cards and say the words to get to the end.



Unit Twenty-One

Let's Read

Activity 1 👯 24 🚚

Talk about the pictures. Then, paste the correct sentences under the pictures.







Activity 2

Rewrite these sentences with capital letters and full stops.

- 1. the umbrella is green
- 2. the mother has pink shoes
- 3. the boy has green shoes

Don't Forget!

Use a capital letter at the **start** of a sentence.

Use a full stop at the **end** of a sentence.





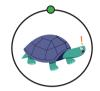
Let's Read

Activity 1

Match the pictures to the words.

1. Turtle 2. Rabbit 3. trophy 4. race









Activity 2 **1** 25

Rabbit and Turtle will race. Who will win? Ask your classmates and fill in the table.

Activity 3 109


Read the story and put the pictures in order (1-4).


Race Day!

Rabbit is fast. Turtle is slow.
Rabbit is first. He sleeps under a tree.
Rabbit wakes up. Turtle is first!
Turtle wins a trophy.













Let's Write

Activity 1

Look at the pictures and write the words.

| 1. | 2. | 3. | 4. |
|----|----|----|----|
| | | | |

Activity 2

Look at the pictures. Use the words to write the sentences.

| Turtle | Rabbit | race | trophy |
|----------------|------------|------------------|--------|
| 1. It is do | ly. | 2. is slov | V. |
| | | | |
| 3. sleeps unde | er a tree. | 4. Turtle wins a | |
| | | | |

Activity 3

Unscramble the sentences.

- 1. race / It / day. / is
- 2. slow. / is / Turtle
- 3. sleeps / a tree. / under / Rabbit
- 4. a / trophy. / Turtle / wins

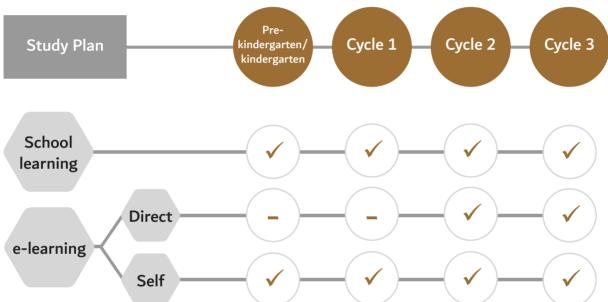






Hybrid education in the Emirati school

Within the strategic dimension of the Ministry of Education's development plans and its endeavor to diversify education channels and overcome all the challenges that may prevent it, and to ensure continuity in all circumstances, the Ministry has implemented a hybrid education plan for all students at all levels of education.



Channels for obtaining a textbook:





